





Award Categories
Cloud and Datacenter
Management

First year awarded: 2012

Number of MVP Awards: 10

**Bob Cornelissen** 

Nickname = SCOM-Bob

**10-year Microsoft MVP** 

**Technical Director** 



**Hobby: Billiards** 

"House of Tails" charity ambassador

### **About TopQore**



**Training** 



Implementations
Upgrades &
Migrations



**Maintenance** 







Introduction 1

SCOM Versions 02 C

New features 03 0

Upgrade 04 0

O5 In-place

○ Side-by-side

7 Mgmt Packs

AGENDA

08 Q&A

### What SCOM versions are out there?



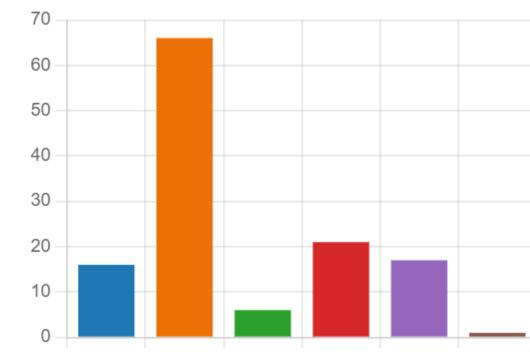
### Poll results


**Versions currently in use in Production** 

1. What SCOM version(s) are you running in production?

#### More Details

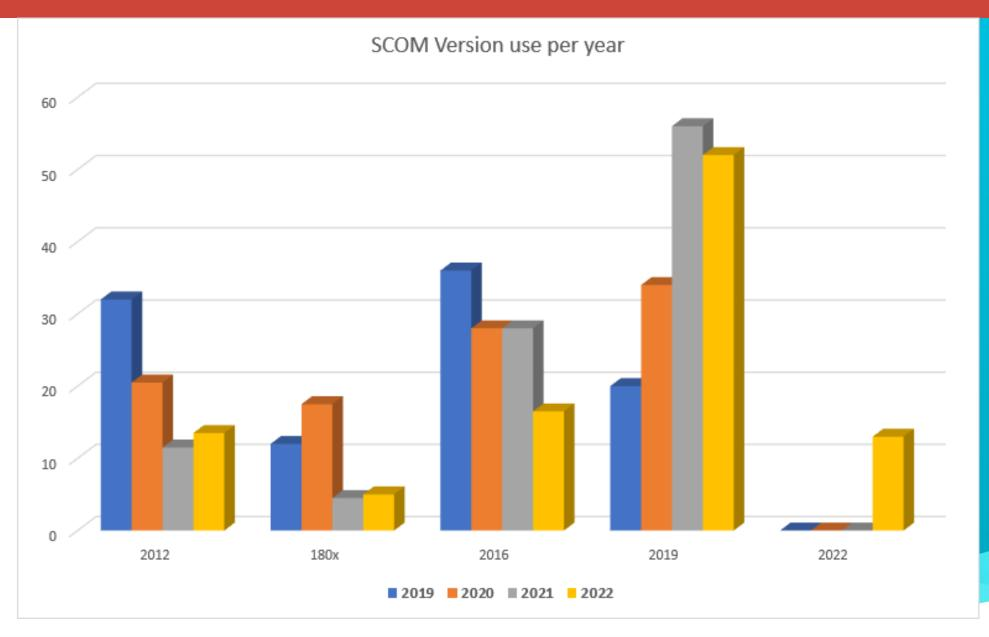
SCOM 2022	16
SCOM 2019	66
SCOM1801/1807	6
SCOM 2016	21
SCOM 2012R2 / 2012	17
SCOM 2007	1
	SCOM 2019 SCOM1801/1807 SCOM 2016 SCOM 2012R2 / 2012







### What SCOM version are you using right now?




### The need for upgrades

Version Support

New Features

Security features





# New Features 2019

HTML 5 Dashboards 01



**Support new SQL versions** 

**Maintenance mode** 

04

**New Linux/Unix OS** 

**New Windows OS** 

06

**Performance** 

### New Features 2022

**Admin RBAC** 

**Alert Closure** 

**Install experience** 

**GMSA Support** 

**Visual additions** 

**Teams Notifications** 



### Let's Upgrade – now what?

**Decide** versions

Windows

**SQL** 

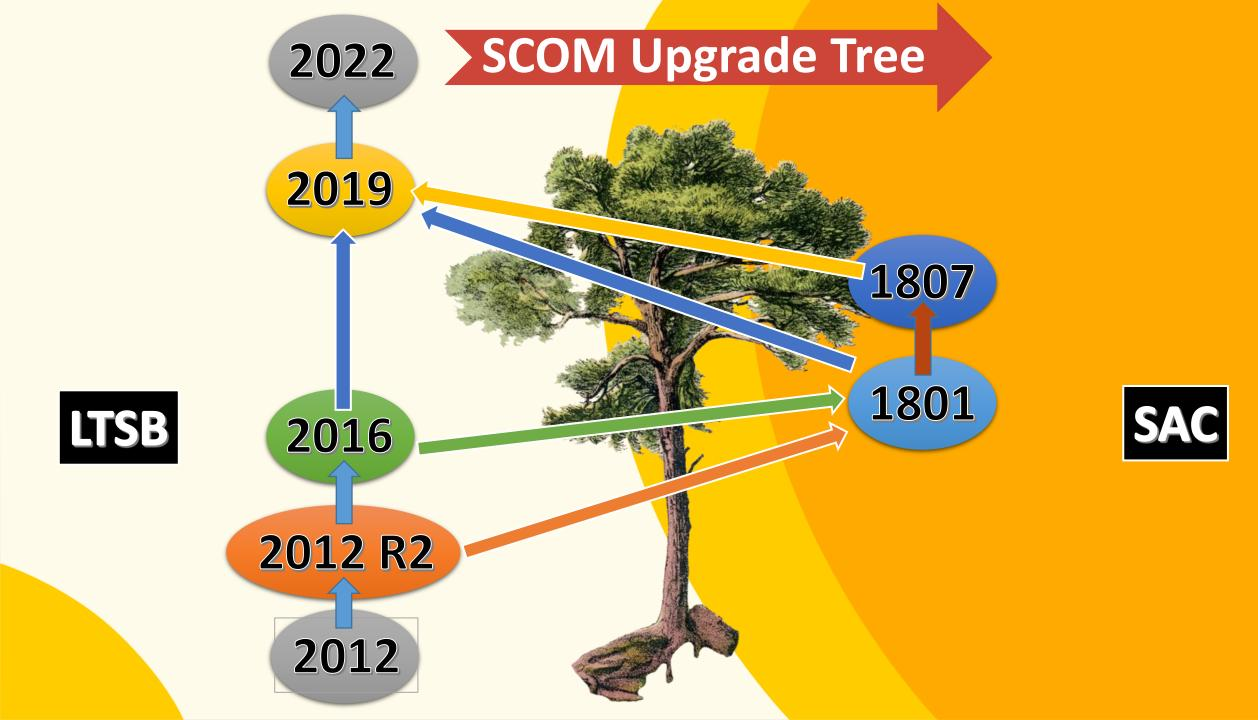
**SCOM** 

How to get there

Migration scenario

**Upgrade** scenario







### In-Place or Side-by-side?

Based on Versions of Windows and SQL as well

If too many steps + production -> go for side-by-side

**Setup latest Windows + SQL + SCOM** 

**Copy configuration** 

Multi-home agents



Less production impact



### Make a plan!







### Make a plan!


















## Make a plan!














### Windows

- Management Server
- SQL Server
- Web & Reporting

### **SCOM**

SCOM Administrator

#### SQL

• Sysadmin

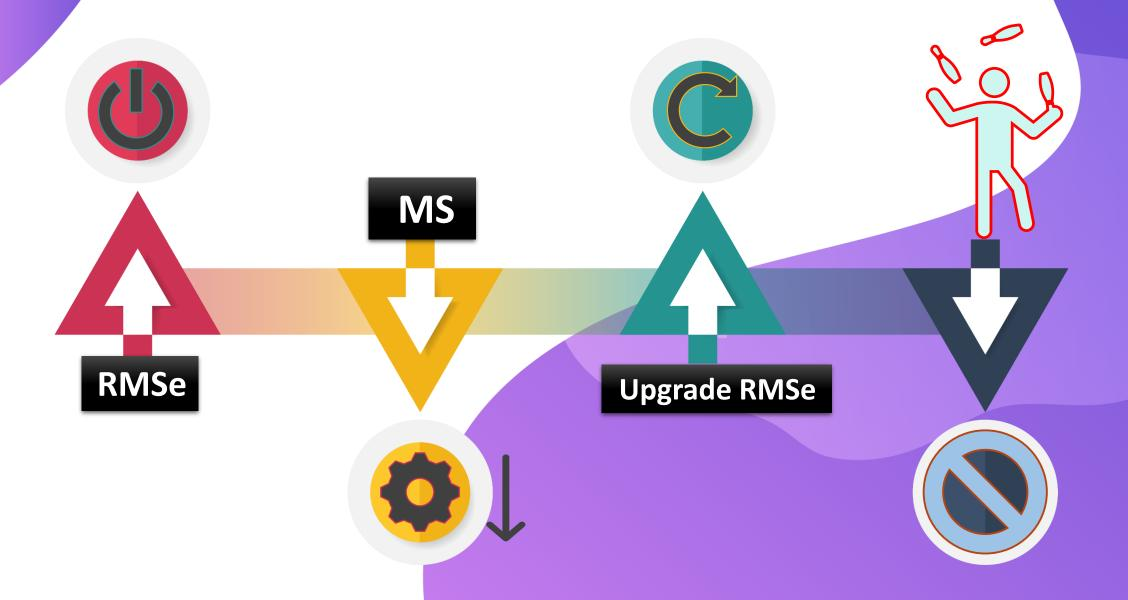









### **In-Place Upgrade**



### In-Place Upgrade












## Side-by-side



# **Build New Infra** Windows SQL **Gateways** </SQL> **SCOM Web SCOM MS SCOM** Reporting

Components

Management Packs

Third party packs

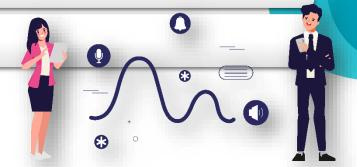
Connectors

**User Roles** 

Web Watchers

**Notifications** 

Etc etc



Management Server Optimization and Best Practices

Install Agents in Test first set of Agents

Install Default microsoft management packs

Tuning New management packs Like SQL, OS, DHCP, DNS

Create Override Packs

Create Custom management Packs

Migrate Custom and LOB Management packs

Management Pack Backup on management server

Other Packs Such as views and Distributed Apps

Third Party vendor management packs

Create Web Checks and Watcher Nodes

Install Veeam Management Server and Collectors

Create Veeam Overrides management packs

Migrate RunAs Accounts

Migrate User Rights Assignments

Migrate Custom Reports

Migrate Alerts Channels

Migrate Network Devices in SCOM

Install Linux Servers

Create MP backup Config

Agents multihome

Install update Rollups on Agents based on the Agent version

Monitor Alerts and views for servers

Create views for SCOM Operators

#### 4. Validation and clean-up

Remove Multihome on Agents which are Reporting to Old management group

Remove Old SCOM Group

Handover Documents from the Migration

SCOM technical Health Check

### **Management Packs**

MP Backups

Third Party packs

Download sealed packs

Un-sealed packs

Recover

Migrate (seed packs)





### **Management Packs**

**Import Sealed** 

Throw out unneeded packs

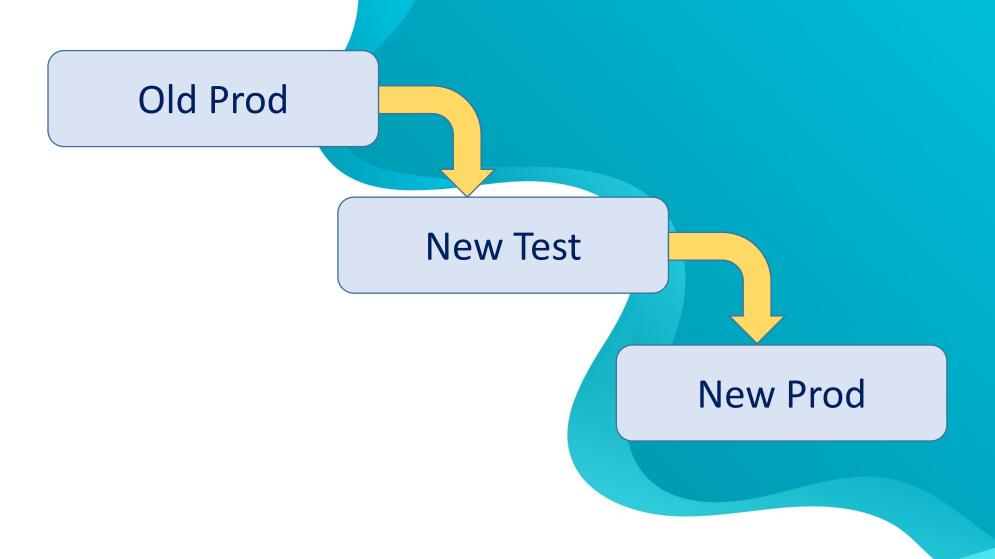
Some packs change a lot

References!

Web Watchers



### One Approach

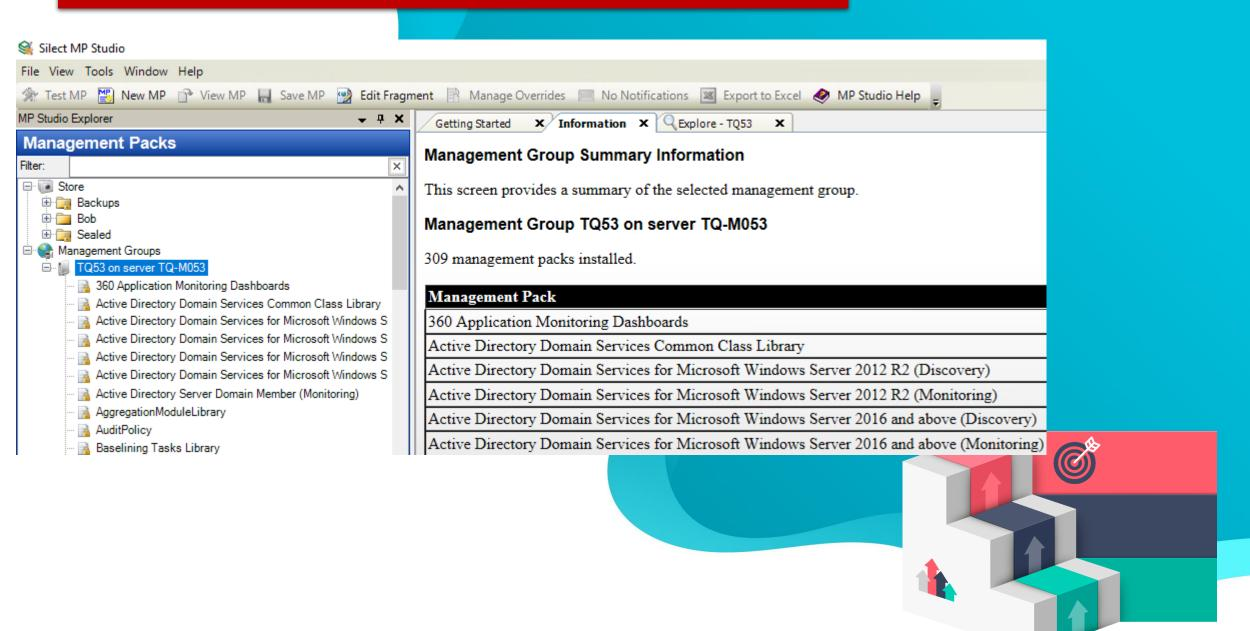


### MP Tooling?

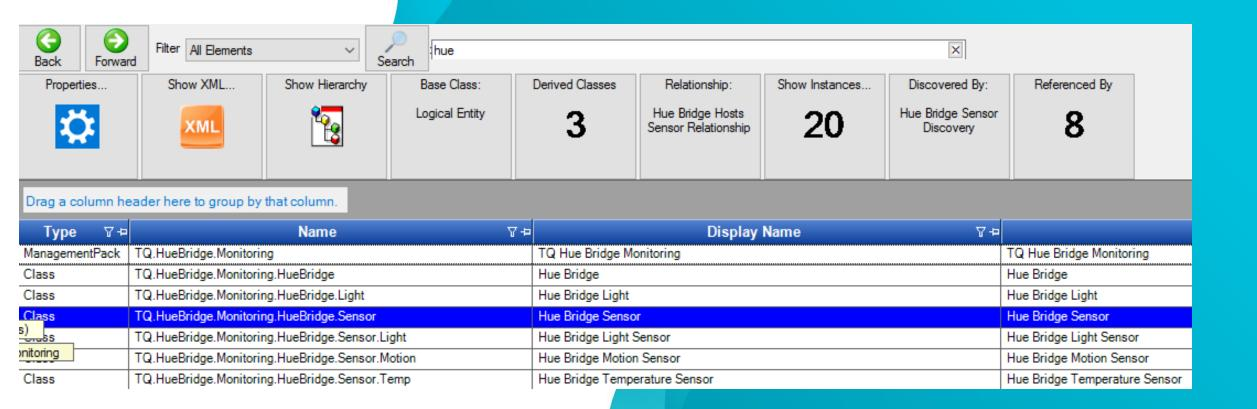
- Manual XML
- Try DevOps
- Try Automation
- EasyTune for overrides
- Ask Bob
  - Asks colleague
- Silect MP Studio



### How can Silect MP Studio help?



### Silect MP Studio – MP Explorer



### **TopQore SCOM Certification program**





Q&A





Use the chat to send in your questions.



www.topqore.com

contact@TopQore.com



We will answer them one by one.